

PRODUCT CATALOG 2024

MATERIAL

Dannamond polyurethane (PU) holds are lighter, stronger and more impact resistant than traditional polyester (PE) holds. PE holds offer a more rock like feel and ultimate wear recistance.

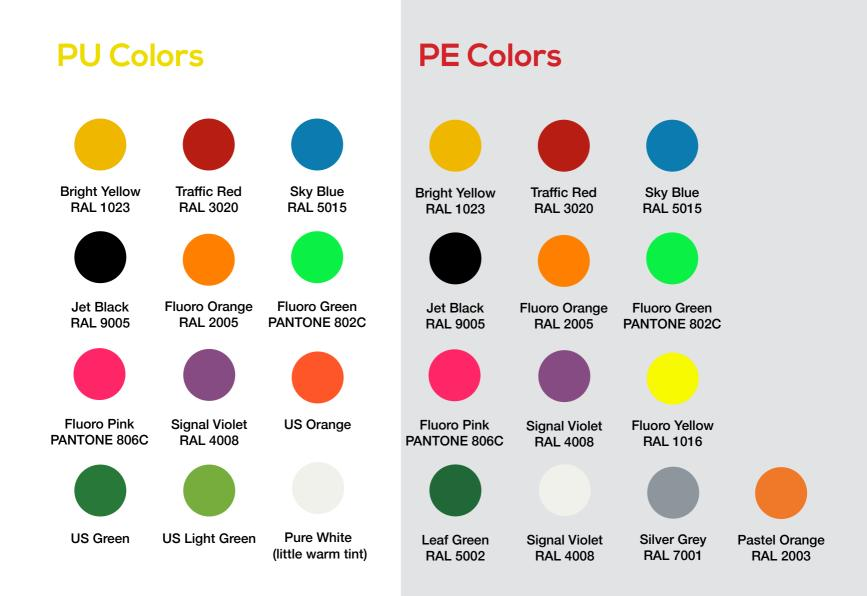
SHAPES & SURFACES

Kitka holds are shaped for climbing with minimalistic Scandinavian design. The shapes are hand friendly and the surface is grippy yet easy on the skin. Just add a bit of chalk and you're good to go!

MOUNTING

Bolt-on holds can be tightened either with cap-head or countersunk bolts. Most of the holds also include an additional screw hole to prevent spinning.

All bolt and screw holes are equipped with stainless steel re-inforcements, which hold up with the demands of chemical washing.



From Route Setting To Route Art – The Five Principles Of Route Setting!

In this blog Tuomo Lankinen shares his thoughts on route setting. Tuomo is the owner of the BoulderSaimaa climbing centre and head route setter.

We like to talk about climbing problems instead of routes. A problem is interesting, sometimes impossible-looking, beautiful and inviting, and it teaches the climber to solve a new difficulty. A problem is addictive, it sometimes comes into your dreams and invites you, over and over again.

Our goal is to create a space in which climbers of different levels from first-timers to experienced climbers enjoy themselves and learn new things about climbing and themselves. Here we present the main principles of BoulderSaimaa's route setting: Quality
Safety
Variety
Equality
Freshness

1 Quality

Climbing is the most important service of the climbing centre; thus good climbing is everything. Investing in quality is a conscious choice, one which comes with the cost of cutting the number of routes. It usually takes more time to make better and more versatile problems and they take up more space, with their large, modern holds.

How many interesting, addictive and educational problems are available to each visitor is more important to us than pure quantity.



2 Safety

Of course, the route setter also has a large responsibility for the safety of climbing. When setting problems, we carefully consider the directions of falls, the types of grip and other factors affecting the safety of climbing.

Sometimes a whole sector needs to be dedicated to just one problem, for safety reasons. For example, in order to climb the balance challenge on the slab, it is vital that there are no holds on the way that can cause injury when falling on them.

3 Equality

For us, equality means that all customers have the opportunity to enjoy high-quality problems regardless of skill level, age, size, etc.

The system that directs our route setting is based on standard distribution. The easiest problems are most numerous, as they serve most climbers. A significant proportion of BoulderSaimaa climbers are beginners and children, and we want to invest in enabling them to climb good problems too.

Height has a sometimes greater and sometimes lesser impact on the difficulty of the problem. We do our best to ensure that the problems can be climbed by shorter climbers, too, but this is far from always possible.

Large grips and volumes are increasingly common to even out height differences and are therefore widely used in competitions. For the same reason their popularity has increased in normal use in climbing halls. To even out height differences, we also often use "extra" holds that longer climbers may not need, but shorter ones usually find useful.

4 Freshness

We invest in making our problems fresh! We reinvent all routes and sectors every six weeks or less. New challenges keep climbers' and route setters' ideas and activities fresh!

As far as climbers are concerned, the problems need to be fresh. When they are new, their "usage value" is high, but the longer they are on the wall, they more quickly they are forgotten, except for a few classic routes and beloved projects. New climbing opportunities are what indoor climbing is all about!

Of course, freshness also involves new climbing holds and volumes, which we order on average a couple of times a year.

Slicks

Slicks Bundle (PU)

Style: eddge, feet

Description: Includes all the holds of the Slicks product family, 29 holds in total. Big holds with great looking matt dual texture! Size: Feet - Oversize L

Rating: Medium





Slicks - OOI Style: edge Description: Big edge Size: Oversize L Rating: Medium.







Slicks - 002

Style: edge



Description: A big hollowback hold with great looking matt dual texture! Style-wise it is very ergonomic open hand edge. Size: Oversize L Rating: Medium





Slicks - 003



Style: edge

Description: A big hollowback hold with great looking matt dual texture! Style-wise it is very ergonomic open hand edge.

Size: Oversize L

Rating: Medium





Slicks - 005

Style: edge



Description: A big hollowback hold with great looking matt dual texture! Style-wise it is very ergonomic open hand edge. Size: Oversize L

Rating: Medium





Slicks - 006

Style: sloper Description: Big slopers Size: Oversize L Rating: Hard







Slicks - 007 Style: Edge



Description: These are medium oversized hollowback holds with great looking matt dual texture! Style-wise they are open hand edges

Size: Oversize M

Rating: Medium





Slicks - 008 Style: edge Description: Fairly big low profile hold with slight incut. Size: Oversize S Rating: Medium.





Slicks - 009

Style: edge Description: Fairly big low profile hold with slight incut Size: Oversize M Rating: Medium





Slicks - 010



Style: edge Description: Big hollowback holds Size: Oversize M Rating: Medium



Slicks - 011 Style: edge



Description: Open hand edge with slight incut Size: Oversize S Rating: Medium





Slicks - 012

PL

Style: edge Description: Open hand edges with slight incut Size: Mega Rating: Medium





Slicks - 014

Style: crimp - feet



Description: Hard sloping crimps or bad foot holds Size: XS Rating: Hard




Facets

PU

Facets Bundle (PU)



Description: Includes all the holds of the Facets family. 72 holds in total. The hardest holds of the Kitka Size: Feet - Oversize L







Facets - 004

Style: sloper Description: Three slopers. Size: Mega Rating: Hard







Facets - 005

Style: sloper Description: 4 hard holds Size: Mega Rating: Hard



PU





Facets - 006

Style: sloper Description: Hard slopers Size: XL Rating: Hard





Facets - 007Style: sloper, pinchDescription: Pinch it or use open hand - either way they are challenging holdsSize: LRating: Hard.





Facets - 008

Style: edge

Description: On these edges you cannot crimp. Size: L Rating: Hard





Facets - 009 Style: sloper, pich Description: Size: L Rating: Hard







Facets - 010 Style: edge Description: Sloping edges Size: M Rating: Hard







Facets - 011

Style: sloper Description: small slopers Size: M Rating: Hard







Facets - 012



Style: edge Description: Thin edges, mounting with screws. Size: S-M Rating: Hard





Facets - 013 Style: slopers



PU

Description: Small sloper patches for plywood boxes Size: S-M Rating: Hard.





Facets - 014

Style: feet Description: small foot holds Size: Feet Rating: Hard.







Dimple

Dimple Bundle





Description:Includes all the holds of the Dimple family. 74 holds in total. Dimple holds are easy and very ergonomic holds. The bundle include holds from easy feet holds to mega sized two hand jugs. Size: Feet - MEGA

Rating: Easy



Dimple 2 hand Jugs PU PE



Style: jugs Description: Set includes 6 big two hand jugs. The holds are very confy. Size: MEGA Rating: Easy





Dimple Jugs XL



Style: jugs Description: Set includes 8 big jugs. The holds are very confy. Size: XL Rating: Easy





Dimple Jugs L

Style: jugs Description: Set includes 15 big jugs. The holds are very confy.

Size: L

Rating: Easy







Dimple Jugs M



Style: jugs Description: Set includes 20 jugs. The holds are very confy. Size: M Rating: Easy



Dimple Feet

Style: mini-jugs Description: Set includes 15 minijugs. The holds are very confy. Size: S Rating: Easy



Style: feet Description: Set includes 10 feet holds. Size: XS Rating: Easy















Half Dome

Half Dome Bundle (PU)

Style: edge, feet, jug, sloper



Description: Includes all the holds of the Half Dome family. 38 holds in total. Name and idea for the holds came obviously from Yosemite National Park's famous granite formation.

Size: Feet - Oversize L

Rating: Easy - Moderate

Half Dome - Big Chill

Style: edge, sloper



Description: Is our biggest hold yet. Edges with different angles makes this monster such a fun challenge. Size: S - M

2126: 2 - M









Half Dome - Arcturas

Style: edge



DU

DI

Description: includes 8 medium size edges. Edge angles varies from sloping edges to slight incuts. Size: M

Rating: Moderate.





Half Dome - Repo Man

Style: edge

Description: set of large (high) edges. Edge angles varies from positive to negative.

Size: M-L

Rating: Moderate





Half Dome - Shadows

Style: edge

Description: Large hollowback holds with different edge angles. Size: XL-Mega

Rating: Moderate





Half Dome - Bushido

Style: edge

Style: edge



Description: includes 4 Mega sized juggy edges. These ergonomic big holds are made for big moves. Size: Mega

Rating: Moderate





Half Dome - Artic Sea



Description: Includes 3 Mega size edges. These large juggy edges are so much fun! Size: Mega Rating: Moderate





Half Dome - Zenith



DU

Style: edge Description: Oversized edge or jug Size: Oversize M Rating: Moderate





Half Dome - Jet Stream





Description: is a big thin sloping edge. This is perfect hold for delicate match moves. Size: Oversize S

Rating: Hard





Half Dome - Feet

Style: Feet



Description: small bolt-on foot holds Size: Feet Rating: Moderate







Mare

Mare Rings Bundle (PU)

Style: edge, crimp

Description: includes all the Mare Rings sets. Difficult holds with a weird look. what more can you ask for?

SIZE: S - XL

Rating: Moderate - Hard



Mare Rings - S Style: crimp. edge



Description: The most difficult shapes in all the three Mare Rings sets. These guys will make you crimp hard! The upside is that you wont hear any annoying beta over your pulleys begging for mercy. Screw mount only .

Size: S - M





Mare Rings - M Style: edge



Description: The easiest of the three Mare Rings sets. This set is very versatile. You can pinch. crimp and go open hand or you can slip off if you want to. It's up to you. Screw mount only. so you can stick 'em where you want!

Size: S - L

Style: edge

Rating: Moderate.

Mare Rings - L




Description: The largest and easiest of the three Mare Rings sets. Edge angles vary from slopers to incuts. You can set unbelievably awkward match moves with these holds. Screw mounted only. so you can set 'em exactly where you want.

Size: L-XL

Rating: Moderate











Space

Space Bundle Style: edge. slope



Description: Includes all holds of Space product family. A perfect set for setting hard problems and routes. Size: M - Oversize L Amount: 52 pcs





Space Oversize - L

Style: slope, edge



Description: A very weird shape that allows different kinds of movement. You can set it to force multiple moves on single hold. Looks like a nut - just the thread's missing! Size: Oversize I

Size: Uversize

Rating: Hard

Space Oversize - M



Description: A big hold with lots of possibilities. There's a thousand ways to grab this guy. Hollow back. Size: Oversize M Rating: Hard

Space Oversize - S

Style: slope, edge



Description: A very long oversize hold that works in (at least) two ways: either as a relatively good edge or a very difficult sloping edge with a groove for your finger tips.

Size: Oversize S Rating: Hard

ard







Space Blocks - Mega



Style: slope, edge

Description: Large holds for bouldering. Perhaps a little bit easier angles than Space Blocks XL. but not much. The usual Space groove is there for that little bit of extra grip. Hollow back.

Size: MEGA Rating: Hard



Style: slope, edge

PU

Description: Large but low profile holds with sloping edges on all sides. A small groove on one edge gives a little extra grip but you have to hit it just right. Hollow back.

Size: XL

Rating: Hard

Space Blocks - L Style: slope. edge



Description: Versatile L sized hand holds with incut and sloping edges. Small groove on the sloping side for those who love to crimp.

Size: L-XL











Space Flat Heads



Style: slope, edge

Description: Easiest holds of the Space product family. Some can be pinched. some even have an incut edge.

Size: MEGA Rating: Moderate, Hard





Space Edges

Style: edge



Description: Versatile thin multifaceted edges. Quite hard.

 $\mathsf{Size:}\, \mathbb{M}$

Rating: Hard





Space Edges Long



Description: Difficult sloping edges with room to match. Very good for wall corners and plywood boxes.

Size: M





Space Short Edges



Style: edge

Description: Versatile and tricky. Sloping edges with a small groove for the fingertips. Size: M

Rating: Hard





Space Feet - Nano

Style: feet

Description: Very small one screw foot holds. Small and tricky with one good edge. Very good for developing foot technique. Absolute favourites at our home gym!

PU

Size: Feet

Rating: Hard



🔺 🦲 👝 🥯

Granite

Granite Bundle (PU)

Style: edge



Description: Includes all holds of Granite PU product family. A perfect set for setting routes of easy to moderate difficulty. Amount: 70 pcs

Rating: Moderate



Style: edge



Description: Includes all holds of Granite PE product family. A perfect set for setting routes of easy to moderate difficulty. **Amount:** 58 pcs



Granite Oversize - M



Style: slope, edge

Description: There are two ways to grab this guy: hang on comfortably on the BIG granite edge on one side or desperately try to keep your hands on the sloping curve on the other side. It is big but lightweight and it looks cool. Size: Oversize M

Rating: Moderate, Hard



Style: slope. edge



Description: A triangle shape with three sides of different angles from a slope to a slight incut. Very versatile hold. Granite look and hollowback. Size: Oversize S

Rating: Moderate, Hard









Big Sticks



Style: edge

Description: These long edges have a granite look and they climb a bit like real rock. The edge angles change along the length of the shapes so you often end up finding a compromise between keeping the grip and having the reach for the next move. Size: I -XI





Granite Plates

Style: edge



Description: Large flat plates with plenty of room to match. Incut and straight angles with granite look. Size: XL-MEGA

Rating: Moderate





Granite Edges - L



Description: Ergonomic holds with granite texture. How about that! Slightly positive edges with some incut sections.

Size: L

Rating: Moderate

Granite Incuts Style: pinch, edge



Description: Incut edges with granite look. A bit thicker and much easier than granite edges. Size: M









Granite Edge



Style: edge

Description: Thin edges with granite look. Comfortable open hand grips. Mounting with bolts or with screws.

Size: M

Rating: Moderate. Hard

Granite Pinch Style: pinch. edge



Description: Really nice thin pinches with granite look. Varied edge angles and difficulty. Mounting with bolts or with screws. Size: M

Rating: Moderate

Granite Rocks



Description: Small bolt on holds with granite look. Good stuff for easy to moderate routes. They work also well as super easy footholds for beginners.

Size: S-M

Style: edge

Rating: Easy. Moderate











Granite Feet - Mini

Style: feet, crimp

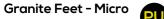


Description: Yet another set of foot holds that seem to be popular also as hand holds. They are excellent foot holds nonetheless. Size: XS. Feet

Rating: Moderate







Style: feet, crimp

Description: Small feet or very small crimps. Mounting with 2 screws Size: XS. Feet Rating: Hard







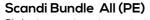
Scandinavia

Scandi Bundle All (PU)

Style: jugs, edge. slope. pinch

Description: A lot of holds with just one click. Enoug to set two routes or bunch of boulders. Amount: 95 pcs Rating: Easy





Style: jugs, edge. slope. pinch

PE

PU

Description: A lot of holds with just one click. Includes all the bolt-on holds from Scandi family. Enough to set a 20m long route or bunch of boulders.

Amount: 83 pcs



Scandi Bundle Easy Style: jugs. pinch. edge



Description: A superb set for a long easy route. Includes the following sets: Fat pinches. Scandi Ergo Jugs Mega.Scandi jugs Mega. Scandi Two Hand jugs. Scandi jugs L. Scandi jugs M. Scandi pinches L. Scandi pinches M. Scandi round. Scandi round edges. Scandi feet mini.

Amount: 58 pcs

Rating: Easy

Scandi Round



Style: edge Description: Very, ergonomic and comfortable small holds. Harder than Scandi Jugs M.

Size: M Rating: Easy. Moderate







Scandi Ergo Jugs - Mega



Style: jug Description: Very. very ergonomic. comfy and BIG jugs. Size: Mega Rating: Easy



Scandi Jugs - Mega

Style: jug



PU PE

Description: Very. very ergonomic and comfy jugs with minimalistic look and design. Size: Mega Rating: Easy





Scandi Two Hand Jugs

Style: jug Description: These big jugs are made for match moves. Size: M - Mega

Dating: Facu

Rating: Easy





Scandi Jugs - L



Description: Very. very ergonomic and comfy jugs with minimalistic look and design. Size: L

Rating: Easy

Style: jug





Scandi Jugs - M



PU PE

Description: The base for easy & medium routes. Ergonomic and easy mini jugs. Size: M

Rating: Easy

Scandi Fat Pinches



Description: Pinches for big hands or slopers for small.

Size: Mega Rating: Hard











Scandi Round Edges



Description: Simple and straightforward round edges. Very comfortable and ergonomic. Adds a bit of difficulty to the otherwise quite easy Scandinavia range.

Size: S-L

Rating: Moderate

Style: edge, slope



Scandi Pinches - L

Style: pinch



Description: Nice round and comfortable pinches. The holds have a bit of incut so they also work as edges. Very versatile set.

Size: L

Rating: Moderate



Scandi Pinches - M



Style: pinch

Description: You'd love to squeeze these - wouldn't you? Nice round and comfortable pinches. The holds have a bit of incut so they also work as edges. Very versatile set.

Size: M





Scandi Feet - Mini



Style: feet Description: Smooth bolt-on foot holds for routes and boulders. Good enough for beginners to stand on but difficult enough so they can't be used as handholds.

Size: Feet

Rating: Medium





Style: feet

Description: Very small one screw foot holds with good edges. Small but relatively easy as long as you can keep the pressure on. Very good for developing foot technique. Absolute favourites at our home gym!

Size: Feet

Rating: Hard









Groovy

Groovy Bundle (PU)

Style: edge, slope



Description: All holds of Groovy product family. A good set for setting competition routes or training walls. Includes the following sets:

- 2 x Groovy slopers Big (PU)
- 2 x Groovy slopers Medium (PU)
- Groovy edges Medium (PU)
- Groovy edges small (PU)

Size: S - Mega Amount: 48 pcs Rating: Hard



Groovy Slopers - Big



Style: slope

Description: Balls with the groove! Man. these are fun for dyno boulders! Know that micro-adjustment you make when you sense there's something more for the finger tips? Guaranteed with these holds. Biggie size: diameter 18 cm: heights 9.5 cm. 6 cm and 4 cm.

Size: XL- MEGA Rating: Hard



Groovy Slopers – Mediur



Style: slope

Description: Hand-sized grooved spheres. Simple but versatile shapes, as they serve as slopers, pinches, or even crimps depending on the angle of pull. Excellent for setting symmetric training sequences! Diameter: 12.5 cm. Heights: 6.5 cm. 5.5 cm and 4 cm. Size: L-XL

Rating: Moderate

Style: edge. pich

Groovy Edges - M



Description: A system set of edges. Straight, concave or convex edge and multiple edge angles of each type. The holds look the same from below, so when climbing you never know what you're going to get. Perfect for on-sight competitions! Turn the art of routesetting into route-engineering!

 $\mathsf{Size}: \mathsf{M}$

Rating: Moderate - Hard









Groovy Edges - S



Style: edge. pinch

Description: A system set of edges. Smaller and thinner than Groovy edges M. The holds look the same from below, so when climbing you never know what you're going to get. Perfect for on-sight competitions! Another great thing is that when setting, it's easy to adjust the difficulty of each move when you have different versions of the same hold.

Size: S

Rating: Hard







Specials

Three way - Big



Style: edge. pich Description: Long slouping edges orpinches. One of our favourite sets! Size: M - XL Rating: Moderate

Ice Cubes



Style: edge, pinch, in-cut, feet

Description: Versatile holds that can be used as hand and foot holds

Size: XS - S









Valentine's



Style: edge. slope. pinch, feet **Description:** It doesn't get much sweeter than this! Set a boulder route with 6 bolt-on holds and 3 screw-on holds. Size: Feet - XL

Rating: Moderate. Hard





Skitka

Contact:

Wan 14.4V 257417

sales@kitkaclimbing.com www.kitkaclimbing.com

Follow us:

facebook.com/kitkaclimbing twitter.com/KitkaClimbing instagram.com/kitka_climbing